

140 COMMERCE DRIVE MONTGOMERYVILLE, PA 18936-1013

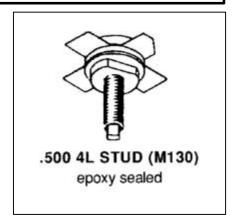
PHONE: (215) 631-9840 FAX: (215) 631-9855

SD1019

RF AND MICROWAVE TRANSISTORS VHF APPLICATIONS

Features

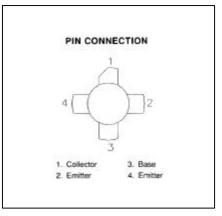
- 136 MHz
- 13.5 V
- COMMON EMITTER
- P_{OUT} = 30 W MIN.
- GAIN = 4.5 dB



DESCRIPTION:

The SD1019 is a 28 V Class C epitaxial silicon NPN planar transistor designed primarily for VHF communications.

It uses nichrome aluminum metallization to achieve infinite VSWR at rated operating conditions.



ABSOLUTE MAXIMUM RATINGS (Tcase = 25°C)

Symbol	Parameter	Value	Unit		
V _{CBO}	Collector-Base Voltage	65	V		
V _{CEO}	Collector-Emitter Voltage	or-Emitter Voltage 35			
V _{EBO}	Emitter-Base Voltage	4	V		
Ic	Collector Current	9	Α		
P _{DISS}	Total Power Dissipation	117	W		
T _{stg}	Storage Temperature	-65 to +150	°C		
T _j	Junction Temperature	+200	°C		

THERMAL DATA

$R_{TH(j-c)}$	Junction-Case Thermal Resistance	1.7	°C/W



SD1019

ELECTRICAL SPECIFICATIONS (Tcase = 25°C)

STATIC

Symbol	Test Conditions	Value			Unit	
	rest conditions		Min.	Тур.	Max.	Offic
BV _{CBO}	I _C = 20 mA	$I_E = 0$	65			V
BV _{CEO}	I _C = 200 mA	$I_B = 0$	35			V
BV _{EBO}	I _E = 10 mA	I _C = 0	4			V
I _{CBO}	V _{CB} = 30 V	I _E = 0		1.5		mA
h _{FE}	V _{CE} = 5 V	I _C = 500 mA	5			

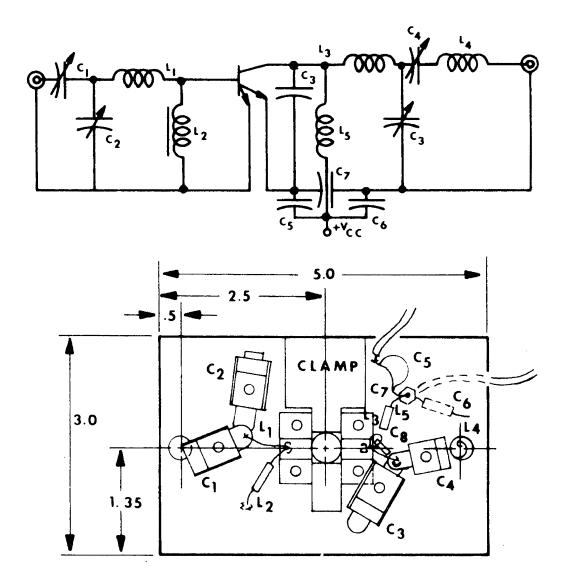
DYNAMIC

Cumbal	bol Test Conditions		Value			1114	
Symbol			Min.	Тур.	Max.	Unit	
P _{out}	f = 150 MHz	P _{IN} = 10.6 W	V _{CE} = 13.5 V	30			W
G _P	f = 150 MHz	P _{IN} = 10.6 W	V _{CE} = 13.5 V	4.5			dB
Сов	f = 1MHz	V _{CB} = 30 V				150	pF





TEST CIRCUIT



: #14 AWG. Wire, .3" Long : ARCO 462 L1

C2,C3,C4: ARCO 463 : 12mH Choke

L3 : 1 Turn, #20 AWG. Wire, .3" I.D., .25" Long : .02µF Erie : 1 Turn, #16 AWG. Wire, .23" I.D., .1" Long C6 : 15µF Semcor : AB 220pF Feedthru L4

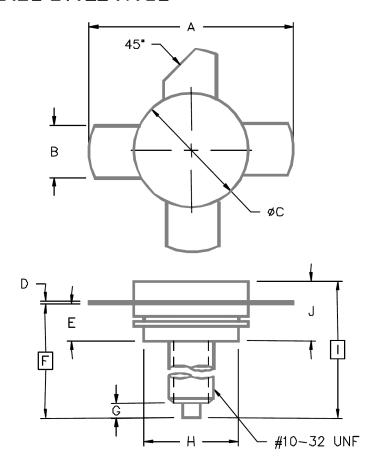
L5 : .22mH Deci-Ductor C7 : 150pF Unelco C8





PACKAGE MECHANICAL DATA

PACKAGE STYLE M130



	MINIMUM INCHES/MM	MAXIMUM /NCHES/MM		MINIMUM INCHES/MM	MAXIMUM INCHES/MM
Α		1.050/26,67	1	.720/18,29	
В	.220/5,59	.230/5,84	J	.250/6,35	.290/7,37
С	.495/12,57	.505/12,83			
D	.003/0,08	.007/0,18			
Ε	.160/4,06	.180/4,57			
F	.622/15,80				
G	.100/2,54	.130/3,31			
Н	.415/10,54	.425/10,80			